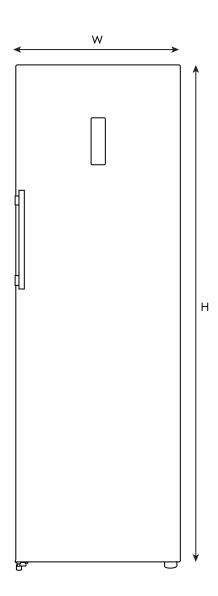
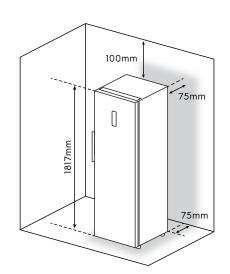
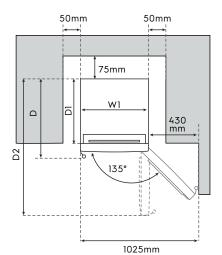
Dimension Guide

Single door freezer

Model: EFE2800A-W







When positioned in a corner area, spacing of at least 430mm on the hinge side will allow the doors to open enough to enable the removal of bins and shelves.

Please note: Doors are designed to sit proud of cabinetry (not flush).

French door refrigerator	Total width (W)	Total depth including door and handle (D)	Maximum height (H)	Cabinet width (W1)	Cabinet depth (D1)
EFE2800A-W	595	713	1855	595	560

Depth door open 90° (D2)	Cabinet height (mm)	Air space needed above cabinet (mm)
1211	1817	100

Please note! Dimensions to be used as a guide only. All customers MUST refer to the user manual supplied with the product for detailed installation instructions.

© 2023 Electrolux S.E.A PTE. LTD. E_DIM_EFE2800A-W_Jan23

